TAXONOMIC ASSESSMENT AND REARRANGEMENT OF ENDEMIC JASIONE SUPINA-COMPLEX FROM TURKEY

OKAN SEZER* AND MURAT ARDIÇ

Department of Biology, Faculty of Art and Sciences, Eskişehir Osmangazi University, Eskişehir, Turkey *Corresponding author's email: oksezer@ogu.edu.tr

Abstract

Jasione supina (Campanulaceae) is a Turkish endemic and a variable species represented by 4 subspecies in the Flora of Turkey (J. supina subsp. pontica, subsp. akmanii, subsp. supina and subsp. tmolea). The morphological and anatomical characteristics of these taxa and their distribution area have been identified. Morphological characteristics of J. supina taxa such as involucral bracts, calyx and leaves have been compared with morphological characteristics given in Flora of Turkey. In consideration of collected morphological data, the description related to the Flora of Turkey has been updated and revised within the study. Besides, a new identification key has been created by correcting the existing mistakes in the earlier identification key of J. supina taxa. There has been found a high similarity between J. supina subsp. supina and J. supina subsp. akmanii in terms of morphological, anatomical and ecological characteristics. Also J. supina subsp. pontica individuals have been collected from the distribution area of J. supina subsp. akmanii (the peak of Mountain Köroğlu/Bolu and the peak of Mountain Murat/Kütahya). By considering the findings of the study, it is recommended that these two subspecies should be classified as a variety (J. supina subsp pontica (Boiss.) Damboldt var pontica stat. nov. and J. supina subsp. pontica (Boiss.) Damboldt var akmanii (Damboldt) Sezer stat. nov.).

Key words: Jasione supina, Campanulaceae, morphology, anatomy, endemic, flora, Turkey

Introduction

Campanulaceae L. has by 84 genera and about 2.400 species distributed in 5 subfamilies. The name of the family based on the largest genus Campanula L. of the family (Lammers, 2007). The Campanulaceae family is represented through Asyneuma Griseb. & Schenk, Campanula L., Jasione L., Legousia Durande, Michauxia L'Hér., Sachokiella Kolak., Solenopsis C.Presl and Theodorovia Kolak. ex Ogan. in the Flora of Turkey. Among these genera, the richest one in terms of the number of taxa is Campanula which contains 139 taxa, of which 73 is endemic. The genus Campanula is followed by Asyneuma (31 spp.), Jasione (7 spp.), Michauxia (5 spp.), Legousia (4 spp.), Sachokiella (1 sp.), Solenopsis (1 sp.), and Theodorovia (1 sp.) in terms of the number of taxa. When these genera are ranked with regard to the percentage of endemism, Jasione comes first with a percentage of 71.4 (5 taxa) and is followed by Asyneuma with 67.7% (21 taxa) and Campanula with 52.5% (73 taxa). The species of Sachokiella, Solenopsis, and Theodorovia does not endemic (Güner et al., 2012; Dülgeroğlu, 2019).

The Campanulaceae family is represented in different forms by different researchers in the past. De Candolle (1830) separated the family into two subtribes as Campanulae and Wahlenbergeae by considering the way of splitting of capsules as apical or lateral. Then, Schönland (1889-1894) splitted the Campanulaceae into three subtribes as Campanulinae, Wahlenberginae, and Platycodinae according to flower symmetry and splitting of capsules. Jasione was placed in Wahlenbergeae subtribe within the first system and in Wahlenberginae subtribe within the second system. While researchers like Fedorov (1957) has accepted Jasioneae as a separate tribe, recent classifications carried out through ITS and trnL-F datasets indicate that Jasione occupies a place somewhere between Wahlenbergioids and Campanuloids (Eddie, 1997; Eddie et al., 2003).

Jasione genus is represented by 16 species, worldwide distribution from sea levels to Alpine regions upto 3.500 metres in Europe, Northwest Africa, and northern and western Turkey. Actually, taxa belonging to Jasione could be divided in two groups in terms of their distribution area. Those in the first taxa group has higher ecological tolerance and occupy large distribution area. Plants of this group are quite polymorphic and have large number of ecological variants. On the contrary, the Jasione taxa in the second group has a very limited distribution area compared to those on the first group and have rather lower polymorphism. These plants have very limited morphological variations, as well (Sales & Hedge, 2001).

The centre of diversity of Jasione genus is Iberian Peninsula to having the largest number of species with 10 species of Jasione occupying here (Bokhari & Sales, 2001; Sales & Hedge, 2001). As for the Flora of Turkey, there are seven Jasione taxa (4 species and 3 sub-species). 5 of these seven taxa are endemic to Turkey and 4 of these five taxa are subspecies Jasione supina Sieber ex Spreng. (J. supina subsp. pontica (Boiss.) Damboldt, J. supina subsp. akmanii Damboldt, J. supina subsp. supina and J. supina subsp. tmolea (Stoj.) Damboldt) (Güner et al., 2012). There are so few references on the classification of endemic Jasione taxa apart from the Flora of Turkey (Stojanov, 1926; Parnell, 1987; Sales et al., 2004; Pérez-Espona et al., 2005; Eroğlu, 2011, 2016; Çelemli, 2019). Almost the whole literature is related to floristic studies of these taxa (Çırpıcı, 1988; Acar, 1997; Uzun Palabaş & Anşin, 2006; Uysal, 2007; Daşkın & Kaynak, 2010, 2011; Şenel et al., 2014; Özkan, 2016; Hüseyinoğlu et al., 2017).

When the flora of Turkey is examined, it is observed that traditional classification was used based on morphological characters for grouping *Jasione* taxa. The most important morphological characters for grouping subspecies of *Jasione supina* are calyx lobes and involucral bracts. However, except these characters, there are no distinctive character subspecies.

The fact is that the species having high level of polymorphism lack clear distinguishing characters thus creating some doubts about whether the characters used for the distinction of *J. supina* subspecies are stable characters or simply variation only. The objective of the present study is to find the morphological and anatomic characters of *J. supina* subspecies. Besides, during the field works, it was found that some characters are used for the distinction of these taxa in the Flora of Turkey at the subspecies level are not stable and exhibited continuous variation.

Materials and Methods

The specimens of *Jasione supina* taxa were collected from type localities in 2019. In order to ensure a systematic study of the material, herbarium samples were prepared and kept as voucher specimens at the Eskişehir Osmangazi University Herbarium (OUFE).

For the anatomical studies, fresh plant specimens collected from type localities were fixed in 70% alcohol. Transverse sections of the stem and root were taken by hand and scalpel. The photograph dimensions of the anatomical sections were 100 µm. Morphological characteristics of *J. supina* taxa were studied through Leica EZ-40 stereomicroscope from fresh plant and herbarium specimens housed in ANK and OUFE. To study the variation range of morphologic characters, 25 plant specimens collected from different points of type populations were investigated and compared with a number of studies (Garjeanne, 1953, Damboldt, 1978, Esau, 1967, Fahn, 1967, Yentür, 1995, Güner *et al.*, 2000, Bohkari & Sales, 2001).

Specimens examined

Jasione supina subsp. pontica var. pontica: Turkey A3 Bolu: Kartalkaya, ca. 2100 m, 23 July 2019, O. Sezer, O.S. 1970 (OUFE); Turkey B2 Kütahya: Mountain Murat, ca. 2000-2100 m, 17 July 2019, O. Sezer, O.S. 1925 (OUFE); Turkey A7 Trabzon: Selboğazı plateu road, 2100 m, 07 July 2019, O. Sezer, O.S. 1817; Turkey A4 Kastamonu: Mountain Ilgaz, Küçük Hacet Hill, ca. 2000-2500 m, 15 September 1982, O. Ketenoğlu, Y. Akman and E. Yurdakulol, (ANK-12608); Turkey A4 Kastamonu: Mountain Ilgaz, Büyük Hacet Hill, with Thymus praecox community, ca. 2400-2690 m, 14 September 1982, O. Ketenoğlu, Y. Akman and E. Yurdakulol, (ANK-12607); Turkey A4 Kastamonu: Mountain Ilgaz, Büyük Hacet Hill, Open areas of Juniperus nana, wet meadows, ca. 2000 m, 27 July 1982, Y. Akman, E. Yurdakulol and M. Demirörs, (ANK-12228); Turkey A4 Kastamonu: Mountain Ilgaz, Büyük Hacet Hill, with Festuca varia communities, ca. 2300 m, 27 July 1982, Y. Akman, E. Yurdakulol and M. Demirörs, (ANK-12230); Turkey: Mountain Maden, 02 August 1933, Balls and Gourlay, (ANK-555); Turkey A4 Kastamonu: Tosya, Mountain Ilgaz, Alpine meadows, 23 July 1892, Prof. C. Haussknecht, 4771 (Herb. Muséum Paris-P00270581); Turkey A7 Trabzon: Maçka, Alpine pastures, 02 August 1889, Dr. O. Stapf., 1565 (Herb. Muséum Paris-P00270583).

Jasione supina subsp. pontica var. akmanii: Turkey A3 Bolu: Kıbrısçık, Mountain Köroğlu, Alpine meadows, 1800-2200 m, 23 July 2019, O. Sezer, O.S. 1956, (OUFE); Turkey B2 Kütahya: Mountain Murat, ca. 2000-2100 m, 17 July 2019, O. Sezer, O.S. 1946 (OUFE); Turkey A4 Bolu: Peak of Mountain Köroğlu, Volcanic base rock, ca. 2000-2300 m, 24 August 1975, P.H. Davis and Y. Akman, (ISOTYPUS-ANK-3051).

Jasione supina subsp. supina: Turkey A2 Bursa: Mount Olympus, By the roadside and in the open areas of Abies nordmanniana subsp. bornmuelleriana communities, 1950 m, 16 July 2019, O. Sezer, O.S. 1910, (OUFE); Turkey A2 Bursa: Mount Olympus, 28 August 1996, M.G. Pimenov and E.V. Kljuykov, N T96-357, (Herbarium Universitatis Mosquensis Plantae Turcicae); Turkey A2 Bursa: Mount Olympus, ca. 1750 m, 30 July 1945, B. Kasapgil, (ANK); Turkey A2 Bursa: Mountain Keşiş, ca. 2600 m, 17 August 1932, W. Kotte, (ANK); Turkey A2 Bursa: Mount Olympus, Open areas of Pinus nigra, ca. 1900 m, 10 August 1960, P.H. Davis and K. Karamanoğlu, (ANK-14836).

Jasione supina subsp. tmolea: Turkey B2 İzmir: Bozdağ, By the roadside and in the open areas of Juniperus communis subsp. saxatilis, between 1600-2100 m, 09 August 2019, O. Sezer, O.S. 2042, (OUFE); Turkey B2 İzmir: Bozdağ, 1854, Juillet, (TYPUS-Herb. Goettingen-GOET005895); Turkey B2 İzmir: Bozdağ, West peak of Bozdağ, upper parts of Bozdağ plateau, 1854, Julliet, (SYNTYPUS-Herb. Muséum Paris-P00270578).

Results

Morphological characteristics: Examined morphological characteristics of *J. supina* taxa were compared with the description of Damboldt (1978). Some identic characteristics of these investigated taxa in type description were confirmed. Besides, some characteristics not mentioned in type description and earlier studies were given in here for the first time (Figs. 1-5 and Table 1).

Taxonomic treatment: According to the morphological investigations of infra specific taxa of *J. supina*, it was found that they were resemblances in terms of many characteristics (habit, stem, inflorescence, corolla, stamens, ovary, style, flowering, and fruiting). In spite of this, some differences were also recorded in terms of following characteristics:

subsp. *pontica* var. *pontica*; involucral bracts; \pm ovatelanceolate, acuminate to obtuse, dentate, slightly ciliate at base or not, glabrous or a little short hair on the inner side, glabrous at the outer side, calyx; lobes 1-1.7 \times 0.2-0.6 mm, small, triangular-linear, acute, wholly violet or only at apex, basal leaves; oblong spathulate, \pm obtuse, margins entire (not ciliate), (5)10-24 \times 2.5-4 mm, cauline leaves; ovate-lanceolate, sessile, margins entire (not ciliate), 5-15(17) \times 1-4 mm.




Fig. 1. *Jasione supina* taxa in its habitat (**A, B, C:** *J. supina* subsp. *pontica* var. *pontica*; **A1, B1, C1:** *J. supina* subsp. *pontica* var. *akmanii*; **A2, B2, C2:** *J. supina* subsp. *supina*; **A3, B3, C3:** *J. supina* subsp. *tmolea*).




Fig. 2. Capitula (**A-D**; **A1-D1**) and bracts (**A2-D2**: Upper surface of bracts; **A3-D3**: Lower surface of bracts) of *Jasione supina* taxa (**A-A3**: *J. supina* subsp. *pontica* var. *pontica*; **B-B3**: *J. supina* subsp. *pontica* var. *akmanii*; **C-C3**: *J. supina* subsp. *supina*; **D-D3**: *J. supina* subsp. *tmolea*).




Fig. 3. Dissected flowers of *Jasione supina* taxa (**A:** *J. supina* subsp. *pontica* var. *pontica*; **B:** *J. supina* subsp. *pontica* var. *akmanii*; **C:** *J. supina* subsp. *supina*; **D:** *J. supina* subsp. *tmolea*).

subsp. pontica var. akmanii; all morphological characters of this taxa are similar to var. pontica except some morphological characters of involucral bracts. Involucral bracts of var. akmanii entire (dentate in var. pontica), not ciliate (sparsely ciliate at base or not in var. pontica), glabrous (glabrous on the inner side or with a little short hairs in var. pontica). In contrast to subsp. supina and subsp. tmolea, this taxon shows sympatric distribution with var. pontica (Fig. 9).

subsp. supina; involucral bracts; \pm ovate-lanceolate, acuminate to obtuse, outer involucral bracts usually broad, dentate margins, ciliate at the base, glabrous inner side, outer side sparsely bears simple hairs or glabrous. Calyx; lobes 2-3 \times 0.2-0.4 mm, ovate-lanceolate, pink to purple, basal leaves; oblong spathulate, \pm obtuse, ciliate at base, $10\text{-}20 \times 2.5\text{-}4$ mm, cauline leaves; ovate-lanceolate, sessile, undulate, ciliate at base, $5\text{-}11 \times 1\text{-}2$ mm.

subsp. tmolea; involucral bracts; \pm ovate-lanceolate, acuminate to obtuse, broader outer involucral bracts than inner ones, ovate-elliptic, entire margins, ciliate, sparse short hairs at inner side or glabrous, glabrous outer side. Calyx lobes 1.5- 2.1×0.2 -0.4 mm, ovate-lanceolate, pink to green, basal leaves; oblong spathulate, \pm obtuse, ciliate at base, 10- $24 \times (1)1.5$ -4 mm, cauline leaves; ovate-lanceolate, sessile, ciliate at base, 5- 9×1 -2 mm.

Jasione supina Sieber ex Spreng. subsp. pontica (Boiss.) Damboldt var. pontica, Notes Roy. Bot. Gard. Edinburgh 35(1): 51 (1976)

Synonyms: *Jasione supina* Sieber var. *pontica* Boiss., Fl. Or. 3:886 (1975)!; *Jasione pontica* (Boiss.) Hand.-Mazz.,

Ann. Nat. Hofmus. Wien xxiii. 192 (1909); *Jasione pontica* var. *microcephala* Freyn ex Stoj., Notizbl. Bot. Gart. Berlin-Dahlem 9: 551 1926.

Type: Turkey A7 Trabzon: in pascuis alpinis inter Tschayrlar (Çayirlar) et Alischeri Chan, 28 July 1859, Kotschy 208 (holo. G! iso. W!).

Jasione supina Sieber ex Spreng. subsp. pontica (Boiss.) Damboldt var. akmanii (Damboldt) Sezer stat. nov.

Basionym: *Jasione supina* Sieber ex Spreng. subsp. *akmanii* Damboldt, Notes Roy. Bot. Gard. Edinburgh 35(1): 51 (1976).

Type: Turkey A4 Bolu: summit of Mountain Köroğlu, volcanic rock, 2000-2400 m, 24 August 1975, *Akman* 3051 (holo. E! iso. ANK).

Jasione supina Sieber ex Spreng. subsp. supina, Syst. Veg., ed. 16 [Sprengel] 1: 810 (1824)

Synonyms: *Jasione orbiculata* Griseb., Spic. Fl. Rumel. 2(5/6): 293 (1846); *Jasione propullulans* Freyn, Verh. K.K. Zool.-Bot. Ges. Wien 38: 618 (1888); *Jasione supina* var. *hirtula* Stoj., Notizbl. Bot. Gart. Berlin-Dahlem 9: 554 (1926); *Phyteuma supinum* G.Don, Gen. Hist. 3: 749 (1834).

Neotype: Turkey A2 Bursa: Olympus Bithynus (Ulu Da.), 1837, *Aucher* 1881 (G! W!).




Fig. 4. Comparison of the cauline (**A-D**) and basal leaves (**A1-D1**) of *Jasione supina* taxa in terms of ciliate margin (**A, A1:** *J. supina* subsp. *pontica* var. *pontica*; **B, B1:** *J. supina* subsp. *pontica* var. *akmanii*; **C, C1:** *J. supina* subsp. *supina*; **D, D1:** *J. supina* subsp. *tmolea*).




Fig. 5. Herbarium specimens of *Jasione supina* taxa (**A:** *J. supina* subsp. *pontica* var. *pontica*; **B:** *J. supina* subsp. *pontica* var. *akmanii*; **C:** *J. supina* subsp. *supina*; **D:** *J. supina* subsp. *tmolea*).

	Flora of Turkey	Freshspecimens	Table 1. Comparative Flora of Turkey	Table 1. Comparative morphological characters of Jasione supina taxa. Flora of Turkey Freshspecimens Flora of Turkey	ers of Jasione supina tas Flora of Turkey	ca. Freshspecimens	Flora of Turkey	Freshspecimens
Characters	J. supina subsp. pontic	a J. supina subsp. pontic	J. supina subsp. pontica J. supina subsp. pontica J. supina subsp. pontica J. supina subsp. pontica J. supina subsp.	J. supina subsp. pontice	I cumin dember cumina	,	I cuninganhen taga	I curinganhen tuolog
Chalacters Habit	var. <i>pontica</i> Perennial	var. <i>pontica</i> Perennial	var. <i>akmanii</i> Perennial	var. <i>akmanii</i> Perennial	J. supinasuosp.supina Perennial		<i>J. supin</i> asuosp. <i>imoiea</i> Perennial	J. supinasuosp.imoiea Perennial
Stem indumentum	Hairy to 5 -10 cm from base, glabrous above	-	Hairy to 5 -10 cm from base, glabrous above	Totally glabrous or sparsely hairy to 510 cm from base		i -10 cm from rous above	Hairy to 5 -10 cm from base, glabrous above	Totally glabrous or sparsely hairy to 510 cm from base
Inflorescence	Capitula 10(20) mm diam.	Capitula 8 -14(20) mm diam.	Capitula 10(20) mm diam.	Capitula 8 -14(20) mm diam.	Capitula 10(20) mm diam.	Capitula 8 -15(20) mm diam.	Capitula 10(20) mm diam.	Capitula 515 mm diam.
Involucral bracts	± ovate lanceolate acuminate to obtuse, dentate, glabrous on the inner side or with a few short hairs	± ovate -lanceolate, ± ovate -lanceolate, acuminate to obtuse, ± ovate -lanceolat acuminate to obtuse, dentate, slightly ciliate aracuminate to obtuse, dentate, glabrous on the base or not, glabrous on entire, glabrous on the inner side or with a few the inner side or with a inner side or with a few short hairs glabrous	ຍ໌ ~	ute to ot cil	-lanceolate, ± ovate -lanceolate, obtuse, outer involucral bracts iate, usually broad, dentate, glabrous on inner side	± ovate -lanceolate, acuminate to obtuse, acuminate to obtuse, obtuse, usually broad, margins ral bracts dentate, ciliate into the l, dentate, base, inner side nner side glabrous, outer side bear sparsely simple hairs or glabrous	± ovate -la acuminate to ob outer involucral narrow, ovate sub-entire, with hairs on inner si	± ovate -lanceolate. acuminate to obtuse, -lanceolate, outer involucral bracts obtuse, broader than inner ones ral bracts (not narrow), ovate - e -elliptic, elliptic, margins entire, ith few shor ciliate, inner side bears r side few short hairs or glabrous, outer side
Calyx	Calyx lobes 1 -1.5 mm, Calyx lobes 1-1 small, triangular -linear, triangular-linear, triangular-linear, violet throughout at apex at apex	Calyx lobes 1 -1.5 mm, 0.6 mm, small, small, triangular -linear, triangular linear, acute, violet throughout or only violet throughout or only at apex at apex	Calyx lobes 1 -1.5 mm, small, triangular -linear, violet throughout or only y at apex	Calyx lobes 1-1.7 × 0.2-lar -linear, triangularlinear, acute, out or only violet throughout or only at anex	Calyx lobes 2 -3 mm, ovate-lanceolate, green	Calyx lobes $23 \times 0.20.4$ Calyx lobes 1.5 -2 mm, mm, ovate -lanceolate, ovate-lanceolate, green pink to purple (not green	Calyx lobes 1.5 -2 mm, ovate-lanceolate, green	Calyx lobes 1.5 -2.1 \times 0.2-0.4 mm, ovate -lanceolate, pink to green
Corolla	Corolla split nearly to base into 5 linear lanceolate lobes	Corolla pale to dark purple, split nearly to base into 5 linear lanceolate lobes.	Corolla split nearly to base into 5 linear lanceolate lobes	Corolla pale to dark purple, split nearly to base into 5 linear -lanceolate lobes	Corolla split nearly to base into 5 linear lanceolate lobes	Corolla pink to dark purple, split nearly to base into 5 linear - lanceolate lobes	Corolla split nearly to base into 5 linear - lanceolate lobes	Corolla pale to dark purple, split nearly to base into 5 linear - lanceolate lobes
Stamens	Stamens 5, filaments subulate, anthers conna at base	stantens 2, transens subulate, anthers connate Stamen teat base, equal or longer subulate than filaments in young at base flowers	Stamens 5, filaments subulate, anthers connatt Stamens 5, filaments subulate, anthers connatt subulate, anthers connatt at base, equal or longer subulate, anthers connatt at base, equal or longer subulate, anthers connatt at base, equal or longer at base than filaments in young at base flowers	Staticity 3, thatticity subulate, authers connate Standard, and have, equal or longer subulate, anthers comflaments in young at base flowers	(Stamens 5, filaments subulate, anthers connat at base	Staments 5, filaments subulate, anthers connate Stamens 5, filaments subulate, anthers connates abulate, anthers connates about a subulate, anthers connates base, equal or longer subulate, anthers connates base, equal or longer at base than filaments in young at base than filaments in young at base flowers	Stamens 5, filaments subulate, anthers connat at base	subulate, autherns subulate, anthers connatt at base, equal or longer than filaments in young flowers
Ovary	Ovary 2-locular	Ovary epigynous, 1 -2 Ovary 2-locular locular, placentation axis	2 Ovary 2-locular	Ovary epigynous, 1 -2 Ovary 2-locular locular, placentation axis	Ovary 2-locular	Ż. Ż	Ovary 2-locular	Ovary epigynous, 1 -2 locular, placentation axia
Style	Style hairy in upper par with 2 short, thick stigmas	Style hairy in upper part, Style 5 -10 mm long, Style hairy in with 2 short, thick hairy in upper part, with with 2 short, stigmas 2 short, thick stigmas stigmas a stigmas + casestines with + casestines	Style hairy in upper part, Style 5 -10 mm long, h with 2 short, thick hairy in upper part, wis stigmans 2 short, thick stigmans + consorince with + consorince with	Style 5 -10 mm long. Style hairy in upper hairy in upper part, with with 2 short, thick 2 short, thick stigmas stigmas stigmas with + caesarities with	Style harry in upper part, Style 5 -10 mm long, with 2 short, thick hairy in upper part, wis stigmas 2 short, thick stigmas the cascuitose with the stigmas.	th	Style hairy in upper part, Style 5 -10 mm long, with 2 short, thick hairy in upper part, with a stigmas 2 short, thick stigmas the executions with the expensions with	Style 5 -10 mm long, hairy in upper part, with 2 short, thick stigmas + cascuitose with
Stems	numerous procumbent ascending stems	ammerous, will ammerous procumbent on unnerous procumbent on numerous pro ascending stems ascending stems ascending stems	ocumbent ms	onnumerous procumbent onnumerous procumbent ascending stems		acceptions; with a consideration of the special second of the second second of the second second of the second second of the sec	numerous procumbent o ascending stems	acceptions, with a second of a
Basal leaves	Basal leaves oblong spathulate, ± obtuse, ciliate at base, 10 -15 × 2.5-4 mm			Basal leave s oblong spathulate, \pm obtuse, margins entire (not ciliate), (5)10-24 \times 2.54 mm		Basal leaves oblong spathulate, \pm obtuse, ciliate at base, 10 -20 \times 2.54 mm	Basal leaves oblong spathulate, ± obtuse, ciliate at base, 10 -15 × 2.5-4 mm	Basal leaves oblong spathulate, \pm obtuse, ciliate at base, 10 -24 × (1)1.54 mm
Cauline leaves	Cauline leaves ovate lanceolate, sessile	Cauline leaves ovate - lanceolate, sessile, Cauline leaves ovare margins entire (not ciliate), $5-15(17) \times lanceolate$, sessile 14 mm	Cauline leaves ovate	Cauline leaves ovate lanceolate, sessile, margins entire (not ciliate), 5-15(17) × 1-4 mm	Cauline leaves ovate - lanceolate, sessile	Cauline leaves ovate - lanceolate, sessile, Cauline leaves ova undulate, ciliate at base, lanceolate, sessile 5-11 × 12 mm	Cauline leaves ovate lanceolate, sessile	Cauline leaves ovate - lanceolate, sessile, ciliate at base, $59 \times 1-2 \text{ mm}$
Leaf indumentum Flowering	7-8	Upper and lower surface of the basal and cauline leaves are glabrous 7-8	& 8 0	Upper and lower surface of the basal and cauline leaves are glabrous 7-8	7-10	Upper and lower surface of the basal and cauline leaves are glabrous 7-9	7-8	Upper and lower surface of the basal and cauline leaves are glabrous

Jasione supina Sieber ex Spreng. subsp. tmolea (Stoj.) Damboldt, Notes Roy. Bot. Gard. Edinburgh 35(1): 51 (1976)

Synonyms: *Jasione supina* sensu Boiss., Fl. Or. 3: 886 (1875) p.p., non Sieber emend. A.DC.; *Jasione tmolea* Stoj., Notizbl. Bot. Gart. Berlin-Dahlem 9: 550 (1926).

Syntypes: Turkey B2 İzmir: Sommet du Tmolus Occidentalis, au dessus de I'Yaila de Bazdagh, 1854, Balansa 333 (G! W!); Turkey B2 İzmir: Tmolus (Boz Da.), 1842, Boissier 1866 (G!).

Description of *Jasione supina* Sieber ex Spreng. in Syst. Veg., ed. 16 [Sprengel] 1: 810 (1824).

Perennial, \pm caespitose, with numerous procumbent or ascending stems, totally glabrous or sparsely hairy to 5-

10 cm from base. Basal leaves oblong spathulate, \pm obtuse, ciliate at base, margins entire, $(5)10-24 \times (1)1.5-4$ mm. Cauline leaves glabrous, ovate-lanceolate, sessile, entire margins or ciliate at base, undulate or not, 5-15(17) × 1-4 mm. Capitula 5-15(20) mm diam. Flowers small, shortly pedicellate, 1 or more rows of involucral bracts in terminal heads. Involucral bracts ± ovate-lanceolate, acuminate to obtuse, entire or dentate, glabrous or a little short hair on the inner side, outer side bears sparsely simple hair or glabrous. Calyx lobes linear-lanceolate, 1-3 × 0.2-0.6 mm. Pale to dark purple corolla, split nearly to base into 5 linear-lanceolate lobes. Stamens 5, filaments subulate, anthers connate at base, equal or longer than filaments in young flowers. Ovary epigynous, 1-2 locular, axile placentation. Style 5-10 mm long, hairy in upper part, with 2 short, thick stigmas. Flowering from July to September. Alpine pastures, rocky slopes screes, (1600)1800-2600 m.

Identification key (Revised from Flora of Turkey)

A. Calyx lobes $1-1.7 \times 0.2$ -0.6 mm, involucral bracts and leaves not ciliate or sparsely ciliate at the	ne base Only
	subsp. <i>pontica</i>
B. Involucral bracts dentate, sparsely ciliate at base or not	var. <i>pontica</i>
B. Involucral bracts entire, not ciliate	var. akmanii
A. Calyx lobes $1.5-3 \times 0.2$ -0.4 mm, involucral bracts and basal parts of leaves distinctly ciliate	
C. Calyx lobes 2-3 × 0.2-0.4 mm; involucral bracts dentate	subsp. supina
C. Calyx lobes $1.5-2.1 \times 0.2-0.4$ mm; involucial bracts entire	subsp. <i>tmolea</i>

Anatomical characteristics

Stem anatomy: Prominently winged stem covered by one layered epidermis. Outer side of the epidermal cells had cutinized walls. The wall of the epidermal cells was smooth. Epidermis had stomata and 3-10 layered photosynthetic cortex underlying. Cortex was composed of globular to semiglobular parenchymatous cells. Lignification was observed at the cell walls of older stems. All stems had one layered distinct endodermis. The casparian band was unclear. Phloem formed continuous slender ring and its cells diminishes throughout to the vascular cambium. Except young stems, xylem showed a continuous path. The pith was parenchymatous and shrivelled as it grown. No sclereid is seen in the pith (Fig. 6).

Leaf anatomy: In leaf transverse sections, adaxial and abaxial epidermal cells were \pm oval shaped. The adaxial and abaxial cells were subequal. The outer epidermis cells were cutinized. The stomata were at the same level with epidermal cells. Mesophyll, the photosynthetic tissues were present between upper and lower epidermis. The mesophyll was undifferentiated, composed of rounded cells having distinct intracellular spaces (Fig. 7).

Root anatomy: The root was woody. The outer part of the root was covered with 3-5 layered peridermis. The cortex was located under the peridermis, composed of parenchymatous cells. The cortex and phloem could not be clearly distinguished from each other. The phloem sclerenchyma was scattered within phloem tissue. Between phloem and xylem, there was a vascular cambium composed of small cells with thin walls. The

pith was completely composed of xylem or it might include parenchymatous cells at the centre (Fig. 8).

Distribution and Ecology

The first records of *Jasione supina* in Turkey dates back the beginning of 18th century (Sprengel, 1826; De Candolle, 1839; Boissier, 1888; Stojanow, 1926; Damboldt, 1976). It has been identified that all the earlier studies related to *J. supina* were cited in the Flora of Turkey. During the period after the Flora of Turkey was published, the location information given in almost all the studies containing *J. supina* records is coherent with the distribution records in Turkish flora (Çırpıcı, 1988; Acar, 1997; Uzun Palabaş & Anşin, 2006; Uysal, 2007; Daşkın & Kaynak, 2010, 2011; Şenel *et al.*, 2014; Özkan, 2016; Hüseyinoğlu *et al.*, 2017, Çelemli, 2019). The field studies to these localities carried out within this study confirms the floristic records in the literature. The distribution map of *J. supina* taxa within Turkey has been provided below (Fig. 9).

When the distribution area of *Jasione supina* taxa was critically examined, it was observed that the distribution area of *J. supina* subsp. *supina* and *J. supina* subsp. *tmolea* was more isolated than all the other *Jasione supina* taxa. These taxa could widely spread within type localities and the habitats having similar ecological characteristics in close proximity. As a result of the field studies carried out within this study, it was concluded that *J. supina* subsp. *tmolea* had spread from 1.500 metres altitude to the summit of Bozdağ located in Ödemiş/İzmir. Through the field studies, we were identified a new *J. supina* subsp. *tmolea* population in Kumpınar Hills whose altitude was up to 2.070 metres within the borders of Manisa province. This taxon was

different from other *J. supina* taxa as it had spread in subalpine and alpine areas having typical Mediterranean climatic conditions. The individuals of this new taxon were found to have diffused within the shadows of *Juniperus oxycedrus* L. individuals especially at roadsides. Along with *J. supina* subsp. *tmolea*, other endemic taxa at Bozdağ were *Sideritis tmolea* P.H.Davis, *Euphorbia anacampseros* var. *tmolea* M.L.S.Khan, *Arenaria tmolea* Boiss., *Minuartia anatolica* (Boiss.) Woronow, *Dianthus leucophaeus* Sm., *Astracantha tmolea* (Boiss.) Podl., *Jurinea cadmea* Boiss. and *Picris olympica* Boiss.

The individuals of *J. supina* subsp. *supina* were found at the *Abies* glades of Uludağ mountain range at the altitudes of higher than 1.600 metres and among *Juniperus communis* Thunb. and *Festuca punctoria* Sm. communities. Besides, *J. supina* individuals came across on wet-rocky slopes along roadsides and gravelled areas. Some of endemic taxa distribution within the same habitat of *J. supina* were *Olymposciadium caespitosum* (Sm.) H. Wolff, *Asyneuma rigidum* subsp. *sibthorpianum* (Schult.) Damboldt, *Veronica cuneifolia* D.Don, *Dianthus recognitus* Schischk., *Trifolium repens* var. *orphanideum* (Boiss.) Boiss., *Silene lydia* Boiss., *Senecio olympicus* Boiss. and *Cota fulvida* (Grierson) Holub.

J. supina subsp. pontica var. pontica had the largest distribution area. Being a European-Siberian element, this taxon had spread within the alpine and subalpine zone in Central and Eastern Black Sea region. This taxon had been recorded from the provinces of Rize, Trabzon, Giresun, Kastamonu, and Bolu in Black Sea Region. The only known population of this taxon out of the Black Sea Region was recorded by Çırpıcı in 1988 in Mountain

Murat/Kütahya (Çırpıcı, 1988). Also, existence of the *J. supina* subsp. *pontica* var. *pontica* in this locality was confirmed by us. During the field studies, we also found populations of *J. supina* subsp. *pontica* var. *pontica* in alpine zone of Mountain Köroğlu/Bolu. This taxon has been recorded for the first time from this location.

It was determined that *J. supina* subsp. *pontica* var. akmanii has been found out restricted distribution and occurred in two locations including the type locality. J. supina subsp. pontica var. pontica were also observed from including these areas, Mountain Murat/Kütahya and Mountain Köroğlu/Bolu. These taxa had never been reported from the same location until now. Other endemic plant taxa present in near proximity to J. supina subsp. pontica var. pontica and J. supina subsp. pontica var. akmanii taxa in Mountain Murat were Crenosciadium siifolium Boiss. & Heldr., Alyssum virgatum Nyár., Aubrieta canescens (Boiss.) Bornm., Prometheum muratdaghense (Kit Tan) 't Hart, Euphorbia anacampseros Boiss., Astragalus oxytropifolius Boiss., Hypericum origanifolium var. depilatum (Freyn & Bornm.) N.Robson, Allium olympicum Boiss., Festuca pinifolia (Hack. ex Boiss.) Bornm. and Verbascum coronopifolium Kuntze. As for Mountain Köroğlu/Bolu, the taxa living near these plants are Euphorbia anacampseros, Phlomis armeniaca Willd., Silene olympica Boiss., Papaver pilosum Sm. and Senecio olympicus Boiss..

Through the data collected within the study, the taxonomical category of *J. supina* subsp. *akmanii* has been reorganised as *J. supina* subsp. *pontica* var. *akmanii*. It has been anticipated that the data obtained within this study will be a reference point for future taxonomic studies of Turkish *Jasione* taxa.

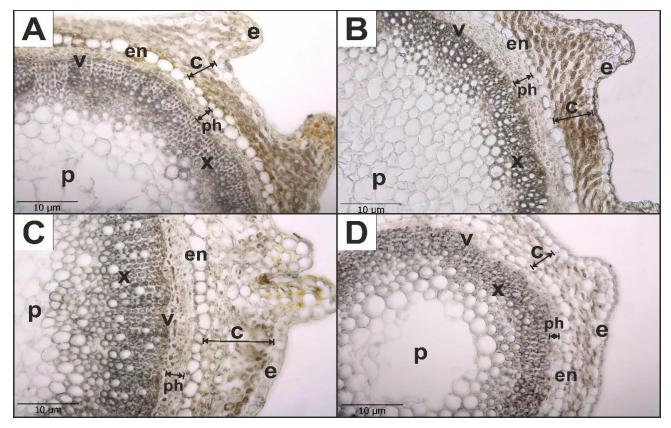


Fig. 6. Stem transverse sections of *Jasione supina* taxa (**A:** *J. supina* subsp. *pontica* var. *pontica*; **B:** *J. supina* subsp. *pontica* var. *akmanii*; **C:** *J. supina* subsp. *supina*; **D:** *J. supina* subsp. *tmolea*) (**e:** epidermis; **c:** cortex; **en:** endodermis; **ph:** floem; **v:** vascular cambium; **x:** xylem; **p:** pith).

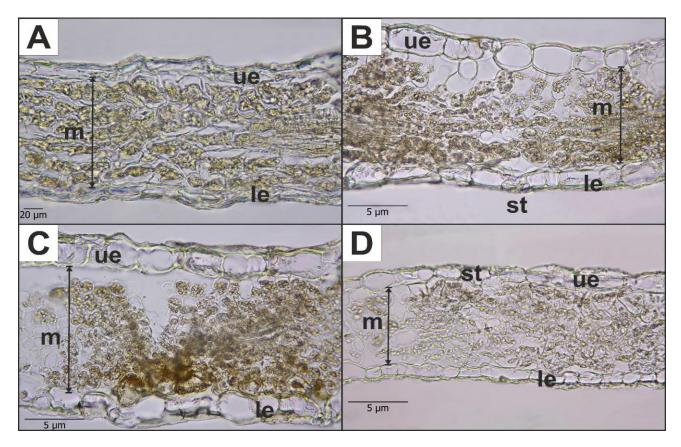


Fig. 7. Leaf transverse sections of *Jasione supina* taxa (**A:** *J. supina* subsp. *pontica* var. *pontica*; **B:** *J. supina* subsp. *pontica* var. *akmanii*; **C:** *J. supina* subsp. *supina*; **D:** *J. supina* subsp. *tmolea*) (**ue:** upper epidermis; **le:** lower epidermis; **m:** mesophyll; **st:** stomata).

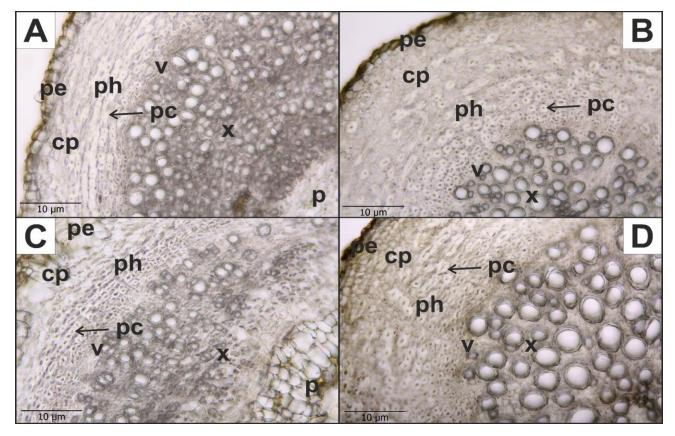


Fig. 8. Root transverse sections of *Jasione supina* taxa (**A:** *J. supina* subsp. *pontica* var. *pontica*; **B:** *J. supina* subsp. *pontica* var. *akmanii*; **C:** *J. supina* subsp. *supina*; **D:** *J. supina* subsp. *tmolea*) (**pe:** periderma; **cp:** cortex parenchyma; **ph:** phloem; **pc:** phloem sclerenchyma; **v:** vascular cambium; **x:** xylem; **p:** pith).

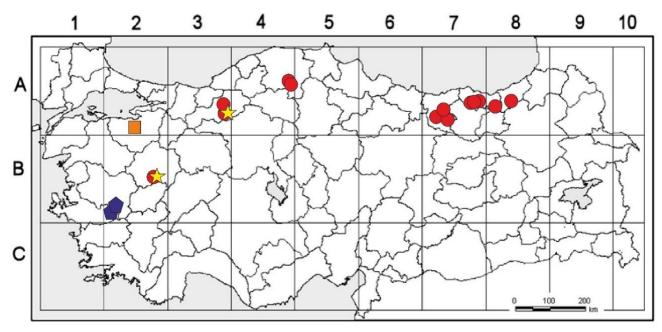


Fig. 9. Distribution map of *Jasione supina* taxa in the Flora of Turkey (*J. supina* subsp. *pontica* var. *pontica*; *J. supina* subsp. *supina* subsp. *tmolea*).

Discussion

Jasione taxa have spread in Europe and Nortwestern Africa while their distirbution area in Turkey is Northern and Western regions (Sales & Hedge, 2001). The fact that this genus has such a limited distribution area and that more than half of the identified taxa spread in Turkey are endemic necessity the importance to investigate Turkey in terms of Jasione taxa. In spite of this necessity, there has been so few taxonomic studies in Turkey related to the Jasione genus. The Flora of Turkey is now the only reference point for the researches on endemic Jasione taxa.

While Jasione supina is represented through 4 subspecies in the flora of Turkey, it has been found out that the distinctive characteristics of these subspecies are not clearly identified within the Flora and the characters in the identification key are insufficient. For instance, J. supina subsp. pontica and subsp. akmanii were separated in the key on the basis of their entire or dentate involucral bracts. However, it was found during the present study of these taxa that all the involucral bracts of subsp. akmanii could have on even both entire or dentate could be present in the same individual. On the other hand, the involucral bracts of subsp. pontica individuals were all dentate. Additionally, these bracts could sometimes be ciliate towards to the base. Apart from these characters, no distinctness had been observed between subsp. pontica and subsp. akmanii.

Another unclear point about *Jasione supina* subsp. *pontica* and subsp. *akmanii* in Flora of Turkey is the distribution area of these taxa. Kartalkaya/Bolu has been specified as the distribution area of subsp. *pontica* in the Flora of Turkey. The aerial distance between this location and the type locality of subsp. *akmanii* is 17 kilometres. During the field studies carried out within these locations, it was found out that the individuals of subsp. *pontica* had spread in Mountain Köroğlu/Bolu and particularly, within the type locality of subsp. *akmanii*. Having few

morphological characters used in the seperation of these two taxa and the identification of the subsp. pontica populations at the type location of subsp. akmanii have revealed that their classification at the subspecies category is not suitable. Two of the most important criteria for accepting different populations as distinct species or subspecies are that they should have both morphological differentiations inherited hereditarily in their phenotypes and an isolation mechanism in-between to prevent gene flow. The characters used to differentiate the taxa are both limited in number and show variations and it's impossible to mention about an isolation between the taxa. In consideration with the findings obtained from the study, we have reviewed the categories of J. supina subsp. pontica and subsp. akmanii and reorganised them as J. supina subsp pontica (Boiss.) Damboldt var pontica and J. supina subsp. pontica (Boiss.) Damboldt var akmanii (Damboldt) Sezer, respectively.

The problems related to distinguishing these two taxa were revealed in some earlier studies. For instance, Özkan (2016) pointed out that *Jasione supina* subsp. *akmanii* should be merged with subsp. *pontica* as in individuals of the related taxon had entire and dentate involucral bracts (Özkan, 2016). However, it will be wrong to make such a statement without examining the individuals from other known localities, particularly those of subsp. *akmanii* and subsp. *pontica* populations. As a result of examining the herbarium specimens and field studies carried out in locations and also the previous studies, we concluded that subsp. *akmanii* existed in only two locations (Mountain Köroğlu/Bolu, Mountain Murat/Kütahya), one is being type locality (Damboldt, 1976; Çırpıcı, 1988; Özkan, 2016; Öztürk, 2019).

The Flora of Turkey differentiated the *Jasione supina* subsp. *supina* and subsp. *tmolea* from subsp. *pontica* and subsp. *akmanii* by the length, shape and colour of Calyx; however, in the present study it was found that the other characteristics excluding the length of Calyx were

insufficient in distinguishing these taxa. These characters were replaced with the ciliate character of cauline and basal leaves. While the cauline and basal leaves of subsp. *supina* and subsp. *tmolea* has apparent ciliate characteristics, whereas leaves of subsp. *pontica* and subsp. *akmanii* were not ciliate.

The calyx lengths have been used as the first distinctive character for making a differentiation between *Jasione supina* subsp. *supina* and subsp. *tmolea* in Flora of Turkey. The reliability of this character in distinguishing the taxa has also been confirmed by us. The second distinctive character was the dimensions of outer involucral bracts with regard to those at the inner bracts. The study of fresh plants and herbarium specimens revealed that these characters were misused within the Flora since the outer involucral bracts of subsp. *tmolea* were larger than those of inner ones.

The distribution ranges of *Jasione supina* taxa given in the Flora of Turkey when compared with our data, also older studies carried out after the publishing of the Flora of Turkey and almost corresponds to those obtained through field studies. Different from the Flora of Turkey, new populations of subsp. *pontica* and subsp. *akmanii* existing in Mountain Murat/Kütahya have been recorded in different times (Çırpıcı, 1988; Öztürk, 2019). The field studies carried out in the region confirmed the findings of researchers.

The most comprehensive study on the anatomic characteristics of *Jasione* taxa has been carried out by Bokhari & Sales (2001). Who concluded that the anatomic characters could not be used to distinguish the taxa at the variety level. Moreover, they also reported that even though the anatomic characters used for diagnosis of some taxa at higher-variety categories, they are insufficient in revealing phylogenetic relationships when solely used. Our findings obtained from anatomical studies are inagreement with findings of Bokhari & Sales (2001) since no differentiations had been observed among *J. supina* taxa with anatomical features of stems, leaves, and roots.

Conclusion

The morphological characteristics of endemic *Jasione supina* taxa have been evaluated in terms of taxonomic features by comparing the characteristics with the description given in the Flora of Turkey and in the light of present findings, the description of *J. supina* was revised. The diagnostic characters of different subspecies of *J. supina* were recorded, photographed and tabulated. During the study, since some inaccurate characters were identified delimitation of *J. supina* taxa given in Flora of Turkey. These characters were replaced with new morphological characters having a higher distinctive feature and lower variations.

An up-to-date distribution map of *Jasione supina* taxa was prepared. In consideration of morphological findings and distribution data, the taxonomical status of *J. supina* subsp. *pontica* and subsp. *akmanii* have been revised as *J. supina* subsp *pontica* (Boiss.) Damboldt var *pontica* stat. nov. and *J. supina* subsp. *pontica* (Boiss.) Damboldt var *akmanii* (Damboldt) Sezer stat. nov.

Being first of its kind, the study also presents the microphotographs of anatomical sections of roots, stems and leaves of *Jasione supina* taxa. Besides, the anatomical descriptions of roots, stems and leaves of these taxa have also been provided.

It has been aimed that this study will shed light on problems in classification of *Jasione supina* taxa and serve as a resource for future studies on the taxonomic characters of *Jasione* taxa.

Acknowledgement

I would like to present my special thanks to Prof. Dr. Ismühan POTOĞLU ERKARA, Prof. Dr. Fatma GÜNEŞ, Assoc. Prof. Dr. Onur KOYUNCU, Dr. Ömer KORAY YAYLACI and Dr. Derviş ÖZTÜRK for generously sharing their scientific knowledge in this study. This study was supported and funded by the Commission of Scientific Research Projects of Eskişehir Osmangazi University (Project name: *Jasione* L. (Campanulaceae) Cinsinde Bazı Taksonomik Çalışmalar (In Turkish). Project Number: 2018-1900 (201819060)).

References

Acar, C. 1997. A research on using facilities for landscape architecture of some indigenous groundcover plants which grown in the Trabzon City and its environments. PhD, Karadeniz Technical University, Institute of Science and Technology, Trabzon, TURKEY (in Turkish with an abstract in English).

Boissier, E. 1888. Flora Orientalis, Supplement. Buser R (editor). Geneve, Basel.

Bokhari, M. and F. Sales. 2001. *Jasione* anatomy in the Iberian peninsula and its taxonomic significance. *Edinburgh J. Bot.*, 58: 405-422.

Çelemli, Ö.G. 2019. Palynological characteristics of *Jasione* species native to Turkey. *Palynology*, 44(1): 1-12.

Çırpıcı, A. 1988. Murat Dağı (Kütahya-Uşak)'nın Florası. *Doğa, Türk Botanik Dergisi*, 13(2): 157-222.

Damboldt, J. 1976. Materials for a Flora of Turkey 32: Campanulaceae. *Edinburgh J. Bot.*, 35(1-2): 39-52.

Damboldt, J. 1978. *Jasione* L. In: (Ed.): Davis, P.H. *Flora of Turkey and the East Aegean Islands*, Vol. 6. Edinburgh, UK: Edinburgh University Press, pp. 86-89.

Daşkın, R. and G. Kaynak. 2010. Vascular Flora of Uludag Mt (Bursa, Turkey)-II. *Phytologia Balcanica*, 16(3): 385-411.

Daşkın, R. and G. Kaynak. 2011. Conservation status of five endemic species distributed in Northwest Turkey. *Phytologia Balcanica*, 17(2): 213-219.

De Candolle, A.P. 1830. *Monographie des Campanulacées*. Veuve Desray, Paris.

De Candolle, A.P. 1839. *Jasione* L. In: (Ed.): De Candolle, A. *Prodromus systematis naturalis regni vegetabilis*, Vol. 7. Paris, Treuttel & Würtz, pp. 416-416.

Dülgeroğlu, C. 2019. Bio-ecology and conservation biology of endemic *Campanula aktascii* Aytaç and H. Duman and *Campanula yaltirikii* H. Duman. PhD, Akdeniz University, Institute of Science and Technology, Antalya, TURKEY (in Turkish with an abstract in English).

Eddie, W.M.M. 1997. A global reassessment of the generic relationships in the bellflower family (Campanulaceae). Ph.D. The University of Edinburgh, Edinburgh, England.

Eddie, W.M.M., T. Shulkina, J. Gaskin, R.C. Haberle and R.K. Jansen. 2003. Phylogeny of Campanulaceae s. str. inferred from ITS sequences of nuclear ribosomal DNA. *Ann. Miss. Bot. Garden*, 90(4): 554-575.

- Eroğlu, V. 2011. Pollination biology of *Campanula teucrioides*Boiss. and *Jasione supina* subsp. *tmolea* (Stoj.) Damboldt.
 MSc, Ege University, Institute of Science and Technology, İzmir, TURKEY (in Turkish with an abstract in English).
- Eroğlu, V. 2016. Pollination biology of *Jasione supina* Subspecies. Ph.D., Ege University, Institute of Science and Technology, İzmir, TURKEY (in Turkish with an abstract in English).
- Esau, K. 1967. Anatomy of Seed Plants. Wiley, New York.
- Fahn, A. 1967. *Plant Anatomy*. Oxford: Pergamon Press, New York.
- Fedorov, A.A. 1957. Campanula L. In: Komarow, V.L. (Ed.), Flora of the USSR. Vol. 24. Translated from Russian, Israel P. Sci. Trns. Jerusalem.
- Garjeanne, A.J.M. 1953. *Jasione. De Levende Natuur*, 56(10): 187-193 (in Dutch).
- Güner, A., N. Özhatay, T. Ekim and K.H.B. Başer (Eds.). 2000. Flora of Turkey and the East Aegean Islands. Vol: 11, Suppl: 2. Edinburgh University Press, Edinburgh, UK.
- Güner, A., S. Aslan, T. Ekim, M. Vural and M.T. Babaç. 2012. A checklist of the Flora of Turkey (Vascular Plants). Nezahat Gökyiğit Botanik Bahçesi ve Flora Araştırmaları Derneği Press, İstanbul, Turkey.
- Hüseyinoğlu, R., E. Yalçın and O. Macar. 2017. Flora of alpine grasslands of the Eğribel pass in the Giresun mountains (Turkey). *Biol. Div. & Conser.*, 10(1): 6-17.
- Lammers, T.G. 2007. Campanulaceae Jussieu. In: (Eds.): Kadereit, J.W. and C. Jeffrey. *The Families and Genera of Cascular Plants VIII*. Asterales. Springer, Berlin and Heidelberg, Germany, pp. 26-57.
- Özkan, N.G. 2016. Flora and vegetation of Argözü valley (Kıbrıscık-Bolu). PhD, Düzce University, Institute of Science and Technology, Düzce, TURKEY (in Turkish with an abstract in English).

- Parnell, J. 1987. Variation in *Jasione montana* L. (Campanulaceae) and related species in Europe and North Africa. *Watsonia*, 16: 249-267.
- Pérez-Espona, S., F. Sales, I.C. Hedge and M. Möller. 2005. Phylogeny and species relationships in *Jasione* (Campanulaceae) with emphasis on the "montana Complex". *Edinburgh J. Bot.*, 62(1-2): 26-51.
- Sales, F. and I.C. Hedge. 2001. Jasione L. In: (Eds.): Pavia, J., F. Sales and I.C. Hedge. Flora iberica. Vol: 14. Real Jardín Botánico, Madrid, pp. 153-170.
- Sales, F., I.C. Hedge, W. Eddie, J. Preston and M. Moeller. 2004. *Jasione L.* taxonomy and phylogeny. *Turk. J. Bot.*, 28(1-2): 253-259.
- Schönland, S. 1889-1894. Campanulaceae. In: (Eds.): Engler, A. and K. Prantl. *Die natürlichen Pflanzenfamilien*. 4(5). Wilhelm Engelmann, Leipzig, pp. 40-70 (in German).
- Sprengel, C. 1825. Systema Vegetabilium. Vol:1. Göttingen.
- Stojanow, N. 1926. Über den Formenkreis von *Jasione supina* (Sieb.) DC. *Notizblatt des Botanischen Gartens und Museums zu Berlin-Dahlem*, 545-561 (in German).
- Şenel, F., İ. Başköse and G.N. Tuğ. 2014. Contributions to the flora of the region between Alucra-Espiye-Yaglidere (Giresun/Turkey) within the prepontic zone. *Biol. Div. & Cons.*, 7(3): 58-73.
- Uysal, V. 2007. The Revision of Campanulaceae family at Herbarium of the faculty of science, University of Ankara (Ank). MSc, Ankara University, Institute of Science and Technology, Ankara, TURKEY (in Turkish with an abstract in English).
- Uzun Palabaş, S. and R. Anşin. 2006. Subalpine and Alpine Flora of Altındere Valley (Maçka, Trabzon). *Turk. J. Bot.*, 30(5): 381-398.
- Yentür, S. 1995. *Bitki Anatomisi*. 1 st ed. İstanbul University Press, No. 3803, İstanbul, TURKEY (in Turkish).

(Received for publication 23 May 2020)