

## **Guidance for Matches**

Set out below are guidelines that need to be followed when visiting Haslemere Hockey Club (HHC) during this phased return to play. To keep our members, coaches, officials and visitors safe, please read these guidelines carefully and work with us to ensure they are adhered to so that we can all enjoy playing hockey.

All visiting clubs must follow the latest England Hockey (EH) Guidance issued relating to COVID-19 and returning to hockey. Visiting clubs are responsible for their own representatives (including spectators) while on and off the pitches and when visiting the Clubhouse or The Edge Leisure Centre.

HHCs COVID-19 Risk assessment can be found here: <a href="https://www.haslemerehockey.com/wp-content/uploads/2020/08/COVID-19-Stage-4-Risks-and-Guidance-v2-1.pdf">https://www.haslemerehockey.com/wp-content/uploads/2020/08/COVID-19-Stage-4-Risks-and-Guidance-v2-1.pdf</a>

HHCs COVID-19 officer is Matthew Tite- covid@haslemerehockey.com /07876352946

Before each match, visiting teams should ensure their Club's COVID-19 Officer contact details are up to date and available for other clubs to access as per the latest EH guidance.

# **Facilities**

**Location:** <u>Haslemere Hockey Club</u>. Woolmer Hill Sports Ground, Woolmer Hill Rd, Haslemere GU27 1QA, UK


**Toilets**: Toilets are available at The Edge (please ask at reception for directions) and on the ground floor of the Clubhouse as signposted.

**Changing Rooms & Showers**: Unfortunately, there is currently no access to showers or changing rooms at HHC.

**Bar**: The Bar is open! Refreshments are available at the Clubhouse and there is a limited selection of food available to purchase, unfortunately post-match teas are currently NOT available at HHC. When using the Clubhouse, please adhere to the guidance and follow signage. Enter the building at the right-hand side (not the main entrance), scan the QR code at the doorway for track and trace, follow the one-way system signposted, and exit the facility via the main entrance.

#### Arrival at the club

- HHC is a large open site, however, please be mindful other sports will be taking place on the
  football pitches, rugby pitches and athletics track. Where possible we aim to restrict access
  as much as possible in order to maintain social distancing for members and our visitors, but
  we are not responsible for other actives going on in the vicinity.
- For a match, please do not arrive more than 1 hour before the start time. If you are early, please remain in your transport until your meet time.
- We recommend the use of face coverings when using the toilet facilities in the Clubhouse or The Edge leisure centre.

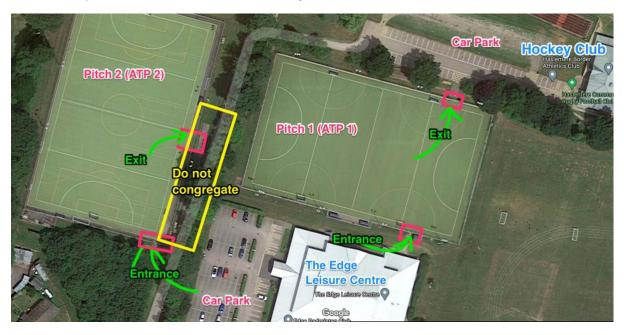


## **Match information**


- All players, officials and coaches must maintain social distancing before and after the hockey match/session and latest government guidelines must be adhered to at all times.
- Please DO NOT enter the pitch until the previous match has finished and all players have departed the pitch. Do not congregate around the entrances and exits.
- The home team captain will advise when the pitch is available to enter.
- Please observe one-way systems where signposted.
- As per EH guidelines, HHC are responsible for their own members and officials. Visiting teams must ensure they follow EH guidelines.
- HHC play in dark blue shirts, skorts/shorts and socks.

## **Spectators**

- Due to the current circumstances, we politely ask that spectators avoid attending where possible, and when in attendance always remain socially distanced and follow the latest government guidance appropriately.
- No spectators are permitted onto the pitch, unless for a medical emergency. Spectators must not touch the fence surrounding the pitches or touch any equipment.
- No spectators are allowed inside The Edge.



Please work with us to ensure that the above guidelines are being followed so that we can all enjoy playing hockey.



Additional policies can be found here: <a href="https://www.haslemerehockey.com/club-policies/">https://www.haslemerehockey.com/club-policies/</a> EH COVID advice:

http://www.englandhockey.co.uk/page.asp?section=2633&sectionTitle=Covid%2D19+Club+Support